

Iranica Journal of Energy & Environment

Journal Homepage: www.ijee.net IJEE an official peer review journal of Babol Noshirvani University of Technology, ISSN:2079-2115

Influence of Inherent Alkali Content and Surface Area of Biomass Char on its CO₂ Gasification Reactivity

P. Lahijani^{1, *}, G.D. Najafpour² and M. Mohammadi²

¹ School of Mechanical Engineering, Engineering Campus, Universiti Sains Malaysia, 14300 Nibong Tebal, Pulau Pinang, Malaysia ² Biotechnology Research Laboratory, Department of Chemical Engineering, Babol Noshirvani University of Technology, Shariati Ave., Babol, Iran

PAPER INFO

Paper history: Received 27 January 2017 Accepted in revised form 27 February 2017

Keywords: CO₂ gasification Palm shell char Pistachio nut shell Ash composition Surface area

ABSTRACT

In this work, isothermal gasification reactivity of pistachio nut shell (PNS) char and oil palm shell (OPS) char was studied under CO_2 using Thermogravimetric analysis (TGA). The effects of temperature, inherent alkali content and surface area of each biomass char on promotion of CO_2 gasification reactivity were investigated. The achieved results revealed the profound catalytic effect of alkali, alkaline and transition metals including K, Na and Fe available in the ash of biomass on enhancing the gasification reactivity of the char at temperatures below 900 °C. However, at elevated temperatures the pore diffusion was dominant and controlled the gasification reactivity because of its high alkali index, while at any temperature above 900 °C, conversion of OPS char was faster due to its high porosity and larger surface area.

doi: 10.5829/idosi.ijee.2017.08.01.01

INTRODUCTION

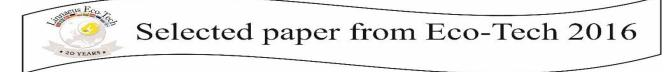
In biomass gasification reaction, char gasification is known as the rate controlling step and affects the overall attainable carbon conversion [1, 2]. This knowledge has become the subject of extensive researches to investigate the intrinsic reaction rate of carbonaceous materials during gasification. The overall gasification reaction rate is closely associated with the mineral content of the char and its surface area which facilitates the diffusion of reactant gas into the char pores [1, 3].

A deep understanding of the structural features of char in terms of pore surface area, carbon crystalline structure and inherent alkali and alkaline earth metal (AAEM) content provides useful information for development of gasification systems. Tancredi et al. [4] studied the isothermal gasification reactivity of eucalyptus wood char under CO₂ using TGA. They found that the reactivity was very low at temperatures under 700 °C and was attributed to the enlargement of surface area, where CO₂ reaction led to the widening of pores and provided accessible surface area. Increase in reactivity at high conversions was mostly attributed to the catalytic effects offered by potassium and sodium, whose proportion in the solid residue increased with burn-off. Similar observation and discussion regarding the development of surface area and catalytic activity of inherent inorganic matter with progress of CO2 gasification of grapefruit skin char were also reported by Marquez-Montesions et al. [5]. In another study conducted by Dupont et al., [6] gasification reaction rate of 21 different woody biomass chars with various ash contents were examined. They found that the inorganic elements such as potassium played a noticeable catalytic effect and increased the reactivity up to a factor of 3.5 on char gasification, while silicium imposed an inhibitory role. In another work, Zhu et al. [7] studied the catalytic influence of metals available in the biomass on cogasification reactivity of biomass char and coal and found that wheat straw/coal depicted higher reactivity than that of coal char. For chars from different sources, several physicochemical properties of char take part in CO₂ gasification reactivity [8]. The physicochemical

* Corresponding author: Pooya Lahijani

E-mail: Pooya.lahijani@gmail.com

Please cite this article as: P. Lahijani, G.D. Najafpour and M. Mohammadi, 2017. Influence of Inherent Alkali Content and Surface Area of Biomass Char on its CO2 Gasification Reactivity, Iranica Journal of Energy and Environment 8 (1): 1-5.



properties of char depend deeply on the utilized carbonaceous feedstock [9].

Knowing this, the gasification reactivity of oil palm shell (OPS) char and pistachio nut shell (PNS) char was studied under CO_2 environment. The effect of inherent minerals as well as porous structure on the gasification reactivity of two biomass chars was considered and the results were discussed.

MATERIAL AND METHODS

Raw material

Oil palm shell (OPS) char and pistachio nut shell (PNS) were obtained from a palm oil mill, Penang, Malaysia and local market, Iran, respectively. The shells were washed several times with tap water and dried at 105 °C for 48 h in oven. The ultimate analysis of the shells were determined using an elemental analyzer (Perkin-Elmer 2400 Series II CHNS/O). Proximate analysis was performed to determine the fixed carbon, volatile mater, moisture and ash content of the shells using Thermogravimetric analyzer (TGA, SDTQ-600) [10]. The ash composition of the shells was determined by X-Ray Fluorescence (XRF) analysis (Rigaku RIX3000, Japan). The results of ultimate and proximate analyses as well as ash composition are summarized in Table 1.

Char preparation and characterization

In order to find the suitable pyrolysis temperature (900 °C) to prepare char, some preliminary pyrolysis experiments were carried out in TGA using 15 mg of shell sample. The sample was heated under a N₂ flow of 400 ml/min to 900 °C and kept at this temperature for 90 min. The so prepared chars were cooled to room temperature under N₂. Figure 1 shows the normalized weight loss profiles of OPS and PNS pyrolyzed at 900 °C as obtained from TGA analysis. Based on the degradation profiles of biomass samples, the weight loss of both samples was insignificant at the temperature of 900 °C. This temperature was high enough to ensure that most of the volatilematters were removed from the biomass samples and considered as the suitable temperature for carbonization and char preparation. As shown in Figure 1, thermal degradation of biomass samples initiates with the weight loss due to water evaporation, followed by the decomposition of cellulose and hemicelluloses in a narrow temperature

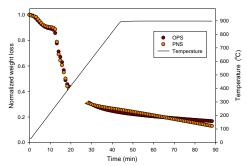


Figure 1. The weight loss profiles of OPS and PNS pyrolyzed at 900 $^\circ$ C in TGA

range of 200 to 400 °C and decomposition of lignin which continued to 900 °C. Based on preliminary tests performed in TGA, a carbonization rig was operated to obtain biomass char for gasification experiments. The char preparation set-up consisted of a vertical 4 cm diameter and 80 cm length stainless steel reactor surrounded by a tubular furnace. The pyrolysis experiments were carried out by loading 100 g of the raw shell in the reactor followed by heating under a N₂ flow of 400 ml/min. The temperature of the reactor was increased at a rate of 15 °C/min until reached to 900 °C and kept at this temperature for 90 min. The carbonized sample was cooled down to room temperature under the N₂ flow. Prepared chars were ground to a particle size of less than 75 µm and kept in a desiccator for the gasification experiments.

The study the intrinsic carbon structure of the OPS and PNS chars, Raman analysis was carried out using Renishawin Via Raman spectrometer. The morphology of the chars was studied through SEM-EDAX analysis carried out in a Hitachi S-3400N Scanning Electron Microscope. Dynamic CO₂ adsorption and desorption behavior of biomass chars was measured in Thermogravimetric analyzer (SDTQ-600). In each experiment, about 10 mg of fine char powder was heated to 850 °C at the heating rate of 30 °C /min under N_2 atmosphere. In order to remove any oxygen that could be adsorbed by char after pyrolysis, the sample was stabilized at this temperature for 60 min. The sample was then equilibrated at 300 °C and maintained at this temperature for another 30 min. Then, N₂ was switched to CO_2 to initiate CO_2 adsorption for 30 min. Finally, the gas was switched back to N2 for 30 min for desorption

Table 1:	Characteristics	of the OPS	and PNS.

.

	nalysis (wt%)	Ultimate a				Proximate analysis (wt%)						
	\mathbf{O}^*	Ν	Н	С		HHV (MJ/kg)	Ash	Volatile matter	Fixed carbon	Moisture		
	35.67	8.25	6.43	49.65		18.3	1.8	69.9	21.3	7.0	OPS	
	36.67	1.04	4.06	58.23		18.6	1.1	79.8	16.3	2.8	PNS	
	osition (wt%)	Ash comp										
Trace elements	Cl	SO ₃	Na ₂ O	Fe ₂ O ₃	CaO	K ₂ O	P_2O_5	SiO ₂	Al ₂ O ₃	MgO		
2.2	-	-	-	2.7	10.2	12.2	8.4	49.7	7.7	6.9	OPS	
1.8	3.0	3.6	2.5	6.7	31.1	22.6	3.2	12.8	2.7	10.0	PNS	

of CO₂. Total run time for chemisorption experiment was about 170 min and all gas flow rates were set at 50 ml/min. Weight changes were recorded online and normalized with the net char weight at the beginning of the chemisorption cycle.

CO₂ gasification experiments

Gasification reactivity of OPS and PNS chars was studied under iso-thermal conditions in a Thermogravimetric analyzer (TGA, SDTQ-600). In a typical experiment, 7-8 mg of OPS or PNS char was loaded in a ceramic pan and heated to the pre-set temperature at a rate of 40 °C/min under N₂ atmosphere. At the onset of gasification, nitrogen was switched to CO₂ with the flow rate of 100 ml/min for isothermal gasification. The weight loss of the char sample as a function of time was recorded continuously and conversion (X) was calculated using the following equation:

$$X = \frac{m_0 - m_t}{m_0 - m_{ash}} \times 100$$
 (1)

where m_0 represents the initial mass of the sample, m_t is the instantaneous mass of the sample at time *t* and m_{Ash} is the remaining mass of ash after completion of the gasification.

RESULTS AND DISCUSSION

Characterization of biomass chars

Figure 2 depicts the Raman spectra of the samples of OPS and PNS chars prepared at three carbonization temperatures of 500, 700 and 900 °C. Due to the significant effect of carbonization temperature on the structure of carbonaceous materials, dissimilar Raman spectra revealed from chars pyrolyzed at different temperatures. The intensity of both the D band (representing the amorphous carbon) and G band (indicating graphite crystal) decreased with increase of the carbonization temperature. However, the ratio of I_D/I_G increased from 0.774 to 0.871 for PNS char and from 0.787 to 0.849 for OPS char along with increase of the carbonization temperature from 500 to 900 °C which indicates the increase of the share of disordered carbon in the char and breakdown of symmetry of atoms.

Char- CO₂ gasification experiments

One of the most important parameters in controlling the gasification reaction rate is the temperature. The effect of temperature on the gasification reactivity of PNS and OPS chars was studied at temperatures 800 to $1000 \text{ }^{\circ}\text{C}$ by intervals of 50 $^{\circ}\text{C}$ and the results were illustrated in Figure 3.

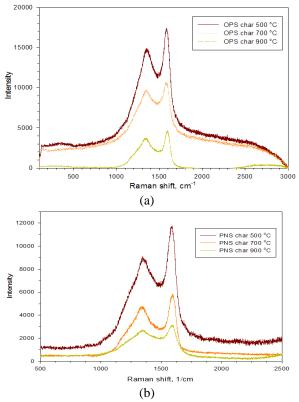


Figure 2. Raman spectra of the (a) OPS and (b) PNS chars pyrolyzed at 500, 700 and 900 °C

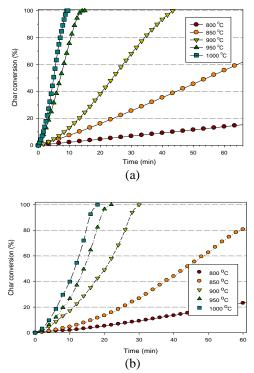


Figure 3. Char conversion of the OPS and PNS chars at different gasification temperatures

The results signify that the char conversion was significantly influenced by the temperature for both chars. The complete conversion of OPS char was achieved in 44 min at 900 °C and only 9.6 min at 1000 °C, whereas this time was prolonged to 390 min at 800 °C. Thus that carbon conversion at 900 °C was almost 9.75 times faster than that of 800 °C. Similar to the OPS char, results of gasification of PNS char confirmed the pronounced effect of temperature on promotion of char gasification reactivity. The complete carbon conversion was achieved in almost 18 min at 1000 °C, whereas this time was prolonged to 30 min at 900 °Cand 210 min at 800 °C, corresponding to an increase by a factor of 1.7 and 11.7, respectively. The higher reactivity of the PNS char in the CO₂ gasification reaction compared to the OPS charfrom 800 to 900 °C can be implied by comparison of Figures 3(a) and 3(b). For instance, the time required to achieve the complete conversion at 900 °C was 44 min for the OPS char, whereas this time was shortened to 30 min in the case of PNS char. However, complete conversion of PNS char at 1000 °C was achieved within 18 min which was clearly slower than OPS char (9.6 min). The high reactivity of the PNS char at temperatures below 900 °Cwas confidently attributed to its high alkali index and the effective contribution of the alkali contents to the enhancement of char reaction rate. Most of alkali and alkaline earth metals are exclusively known as good catalysts for char gasification; whereas, Si and Al play an inhibiting role [10]. The presence of SiO₂ and Al₂O₃ in the ash of biomass char reduces the reactivity, as they react with elements in the ash and create various complex silicates including K, Na, Ca, Mg and Fe elements [11]. To quantify the catalytic effect of minerals available in the ash of carbonaceous material on enhancement of char reactivity, the alkali index is defined by following expression [12]:

$$Alkali index = ash(wt\%) \frac{Fe_2O_3 + CaO + MgO + Na_2O + K_2O}{SiO_2 + Al_2O_3}$$
(2)

The alkali index is defined as the sum of the mass fractions of alkali compounds in the ash divided to the sum of the mass fraction of acid compounds, multiplied by the ash content of the carbon-based material. The mostly encountered pattern reported by many researchers is the presence of good correlation between gasification reactivity and alkali index; where, the gasification reactivity of char improves with increase of the alkali index [12]. The results of ash composition of the raw PNS shows that its ash was rich in alkaline earth metal (31% CaO) and alkali metal (23% K₂O), while OPS ash was mainly composed of SiO2 with minor amounts of metal oxides such as K₂O, CaO and MgO. Considering that the alkali index of the PNS, (Alkali index)_{PNS}= 5.17, calculated from Equation (2), was considerably higher than that of OPS, $(Alkali index)_{OPS} = 1.01$; it could be expected that PNS presents higher reactivity than OPS at low gasification temperatures.

 CO_2 chemisorption of PNS and OPS chars are presented in Figure 4. It is worth to note that any weakly adsorbed CO_2 molecule is removed during desorption time, while the strong chemisorbed CO_2 remain attached to the active sites. The higher irreversible CO_2 chemisorption (C_{strong}) of the PNS char compared to the OPS char revealed the higher concentration of active sites on the PNS char resulting higher conversion activity during CO_2 gasification.

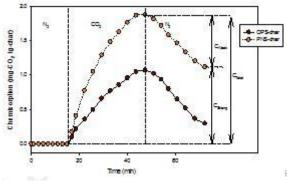


Figure 4. CO₂ chemisorption of PNS and OPS chars at 300 $^{\circ}\text{C}$

As mentioned before, the most influential parameter in controlling the gasification reaction rate is temperature. At low gasification temperatures, the reaction rate is under chemically or kinetically controlled condition which requires high activation energy. By increasing the temperature, diffusion mechanism becomes dominant and controls the reaction rate [13]. In the current study, the reactivity of OPS char was higher than that of PNS char as the temperature increased to beyond 900 °C. In this case, the reaction turned to the diffusion controlled regime at the gasification temperature of 950-1000 °C. As can be deduced from the results, the conversion was very fast at high temperatures and rate of the reaction was influenced by diffusional resistance and diffusion of CO₂ through the pores was the dominant rate controlling mechanism at temperatures above 950 °C. It could be concluded that higher porosity of the char can conclude to higher reactivity at very high temperature; this was further approved by some structural analyses.

The SEM micrographs of OPS and PNS chars are depicted in Figure 5. As observed in the figure, OPS char presented more homogeneous andporous structure than PNS char. The high porosity of OPS char was further confirmed by surface area and porosity analysis. Table 2 summarizes the BET surface area and pore volume of OPS and PNS chars. The BET surface area of the OPS char was 266.30 m²/g which was higher than PNS char (187.48 m²/g). The SEM and BET results also confirm the higher reactivity of OPS char over PNS char.

Table 2	2. Su	face area	and	porosity	of	OPS	and PNS chars	

Sample	BET surface	Total pore	Micropore		
	area	volume	volume		
	(m²/g)	(cm ³ /g)	(cm ³ /g)		
OPS char	266.3	0.134	0.105		
PNS char	187.48	0.090	0.069		




Figure 5. SEM micrographs of (a) OPS char, (b) PNS char

CONCLUSION

In this work, the influence of inherent alkali composition and surface area on the gasification reactivity of OPS char and PNS char under CO_2 was investigated. Gasification experiments were performed under isothermal condition using TGA. The effect of various temperatures as well as the catalytic influence of ash content of each biomass char was investigated. From the results, it was found that the gasification reactivity increases by increasing the temperature. However, the

DOI: 10.5829/idosi.ijee.2017.08.01.01

reactivity of PNS char was higher at temperatures below 900 °C because of the catalytic influence of alkali, alkaline and transition metals, while at temperatures above 900 °C, the reactivity of OPS was superior for its higher porosity and surface area.

REFERENCES

- Liu, Z.-S., Q. Wang, Z.-S. Zou and G.-L. Tan, 2011. Reaction mechanism of carbon gasification in CO₂ under non-isothermal conditions. J. Therm. Anal. Calorim., 104(3): 1091-1096.
- Roberts, D.G., E.M. Hodge, D.J. Harris and J.F. Stubington, 2010. Kinetics of Char Gasification with CO₂ under Regime II Conditions: Effects of Temperature, Reactant, and Total Pressure. Energy Fuels, 24(10): 5300–5308.
- Zhang, Y., S. Hara, S. Kajitani and M. Ashizawa, 2009. Modeling of catalytic gasification kinetics of coal char and carbon. Fuel, 89(1): 152-157.
- Tancredi, N., T. Cordero, J. Rodríguez-Mirasol and J.J. Rodríguez, 1996. CO₂ gasification of eucalyptus wood chars. Fuel, 75(13): 1505-1508.
- Marquez-Montesinos, F., T. Cordero and J. Rodri'guez-Mirasol, 2002. CO₂ CO₂ and steam gasification of a grapefruit skin char. Fuel, 81(4): 423-429.
- Dupont, C., T.e. Nocquet, J.A. Da Costa Jr and C.l. Verne-Tournon, 2011. Kinetic modelling of steam gasification of various woody biomass chars: Influence of inorganic elements. Bioresource Technology, 102(20): 9743-9748.
- Zhu, W., W. Song and W. Lin, 2008. Catalytic gasification of char from co-pyrolysis of coal and biomass. Fuel Processing Technology, 89(9): 890-896.
- Miura, K., K. Hashimoto and P.L. Silveston, 1989. Factors affecting the reactivity of coal chars during gasification, and indices representing reactivity. Fuel, 68(11): 1461-1475.
- Xu, K., S. Hu, S. Su, C. Xu, L. Sun, C. Shuai, L. Jiang and J. Xiang, 2012. Study on Char Surface Active Sites and Their Relationship to Gasification Reactivity. Energy & fuels, 27(1): 118-125.
- Jing, X., Z. Wang, Q. Zhang, Z. Yu, C. Li, J. Huang and Y. Fang, 2013. Evaluation of CO₂ gasification reactivity of different coal rank chars by physicochemical properties. Energy & fuels, 27(12): 7287–7293.
- De Lasa, H., E. Salaices, J. Mazumder and R. Lucky, 2011. Catalytic steam gasification of biomass: catalysts, thermodynamics and kinetics. Chemical reviews, 111(9): 5404-5433.
- 12. Sakawa, M., Y. Sakurai and Y. Hara, 1982. Influence of coal characteristics on CO₂ gasification. Fuel, 61(8): 717-720.
- Yuan, S., X.-I. Chen, J. Li and F.-c. Wang, 2011. CO₂ gasification kinetics of biomass char derived from high-temperature rapid pyrolysis. Energy & fuels, 25(5): 2314-2321.

Persian Abstract

چکیدہ

در این پژوهش، میزان واکنش پذیری ذغال پوسته پسته (PNS) و ذغال پوسته پالم (OPS) در واکنش گازیسازی با دیاکسیدکربن در شرایط ایزوترمال مورد بررسی قرار گرفت. اثرات دما، محتوای ترکیبات قلیائی ذاتی ذغال و مساحت سطح هر کدام از ذغالها روی بهبود واکنش گازیسازی با دیاکسیدکربن مورد بررسی قرار گرفت. نتایج حاصل حاکی از اثرات کاتالیستی بسیار زیاد فلزات قلیائی، قلیائی خاکی و انتقالی مانند پتاسیم، سدیم، کلسیم و آهن که در خاکستر بیومس حضور داشتند، روی پیشرفت واکنش پذیری ذغال در واکنش گازیسازی در دماهای زیر ۹۰۰ درجه سانتی گراد بود. هرچند، در دماهای بالا مکانیزم نفوذ در حفرات غالب شده و کنترل کننده سرعت واکنش بود. با توجه به نتایج، در دماهای زیر ۹۰۰ درجه سانتی گراد بود. هرچند، در دماهای بالا مکانیزم نفوذ واکنش پذیری زیادی با CO2 داشت، در حالی که در دمای بالاتر از ۹۰۰ درجه سانتی گراد، دغال SOG با توجه به تخلخل بالا و مساحت سطح بزر گتر بیشتر بود.